

Electric Infrastructure Hardening

Rebuilding Utility Infrastructure LSU Center for Energy Studies

Bill Snyder bsnyder@kema.com

Baton Rouge, LA February 22, 2006

Experience you can trust.

The Depth and Breadth of KEMA



From the Generator to the Consumer Serving The Diverse Needs of the Energy Marketplace



Who We Are

Independent and impartial

Recognized in Core Areas

-Transmission and Distribution

-Information technology and automation implementation and integration

- -Power Generation
- -Renewable Energy
- -Energy demand side management
- -Management Consulting
- -Supply Chain Management
- -Energy market restructuring
- -Power equipment testing
- -Quality Certification
- -Unique Power Labs



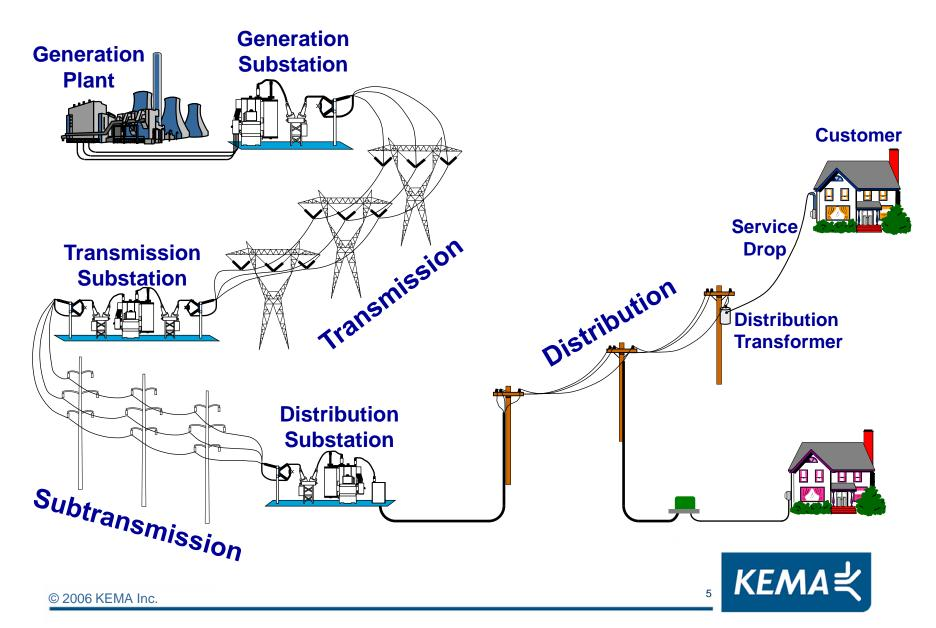
Agenda

- Hurricanes
- Design criteria
- Hardening concepts

Disclaimer: The views expressed are those of DOUG (Dumb ol' utility guy)



Power Systems



Should a system be designed to withstand this?

Page 6 © 2006 KEMA Inc.

Hurricanes

Page 7 © 2006 KEMA Inc.

Damage

- Wind only
- Trees
- Debris
- Flooding





Wind Only





Trees





Debris





Flooding







Underground





Underground





Design Criteria

- National Electrical Safety Code (NESC)
 - Grades of Construction
 - Combined ice and wind loading
 - Extreme Wind Conditions
- Reliability
 - Sometimes set by regulators
 - Sometimes set by utilities
- Economic
 - Improve spending efficiency
 - Spend money to save money



NESC for Distribution Poles

- NESC specifies two grades of construction:
 - Grade C most commonly used, minimum standard
 - Grade B requires stronger poles
- Freeway crossings "Grade B"
- Railroad crossings "Grade B"
- Most other locations"Grade C"
- Grade B is 50% stronger than Grade C



Pole Strength

Load factor x Load < Strength factor x Resistance

Load = the force applied to pole by weight of conductors, weight of attachments, wind force

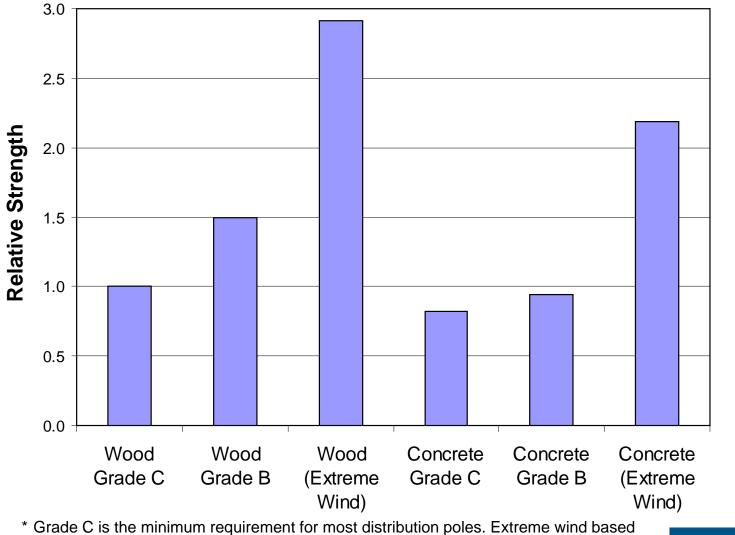
Resistance = strength rating of the pole

Strength factor = "derating" factor for pole material to allow for deterioration over life of pole or lack of uniformity of material.

Load factor = "overload factor" varies by type of construction and storm design.



Distribution Pole Strength*



on 145 mph gusts.



Recent Survey

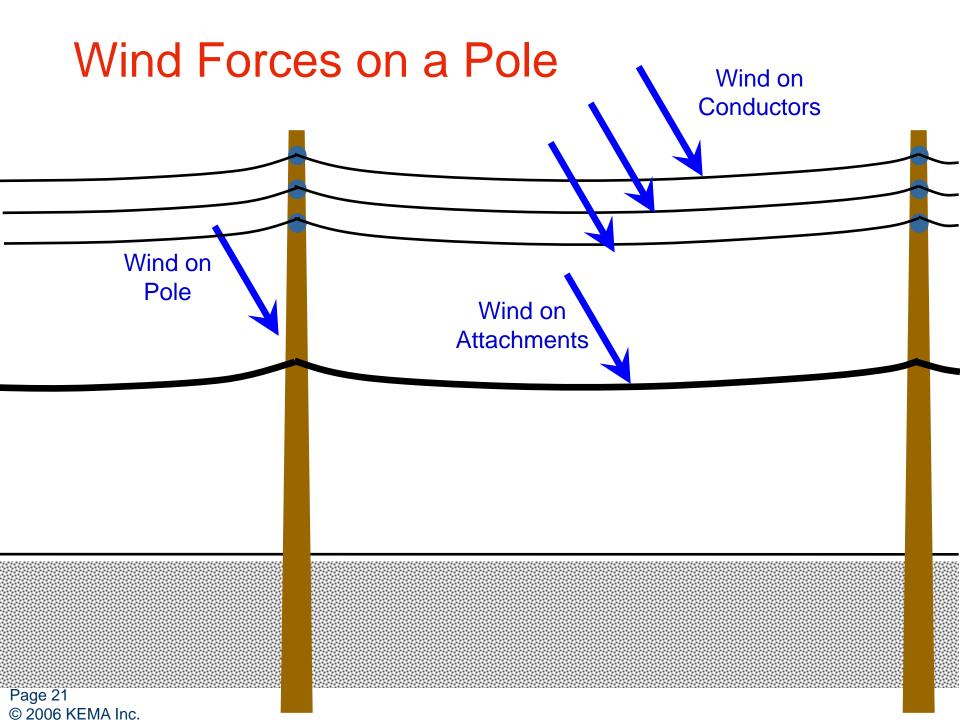
- 12 utilities with service territories from W. VA to Texas
- 2 reported using Grade B construction as their standard, all others Grade C
- All observe the 60 foot extreme wind exemption
- These companies have approx. 12.5 million poles in service
- 93% wood, 5% concrete, 2% other
- 59% creosote treated, 33% CCA, 8% Penta



Hardening

65

Page 20 © 2006 KEMA Inc.

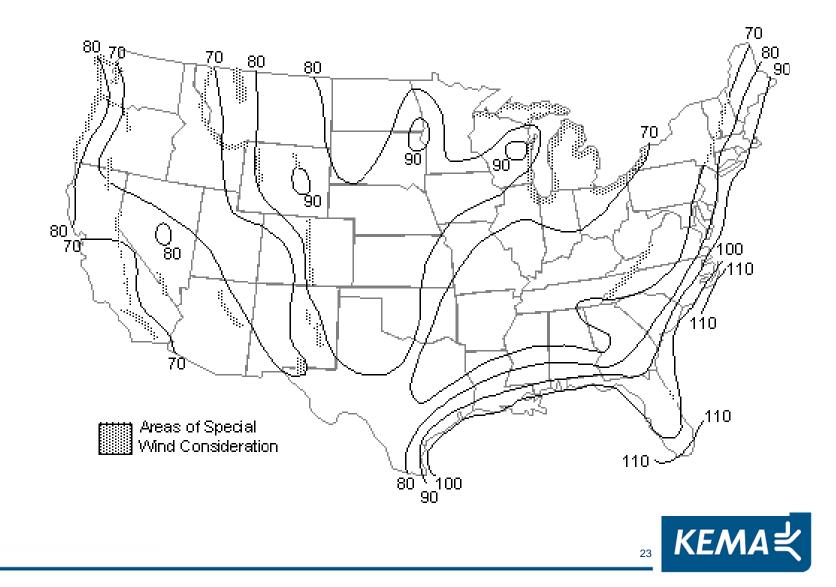


Design for Extreme Winds

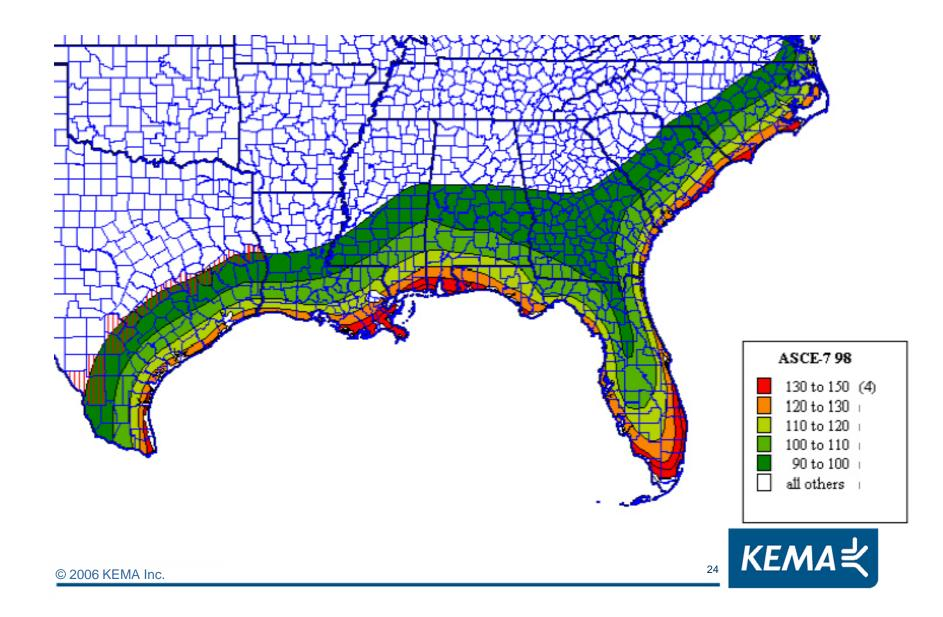
- Based on 3-second gusts
- Extreme wind rating (equivalent)
 - Grade B 104 mph
 - Grade C 85 mph
- Louisiana extreme winds
 - Southeast Coast 145 mph
 - Central 95 mph



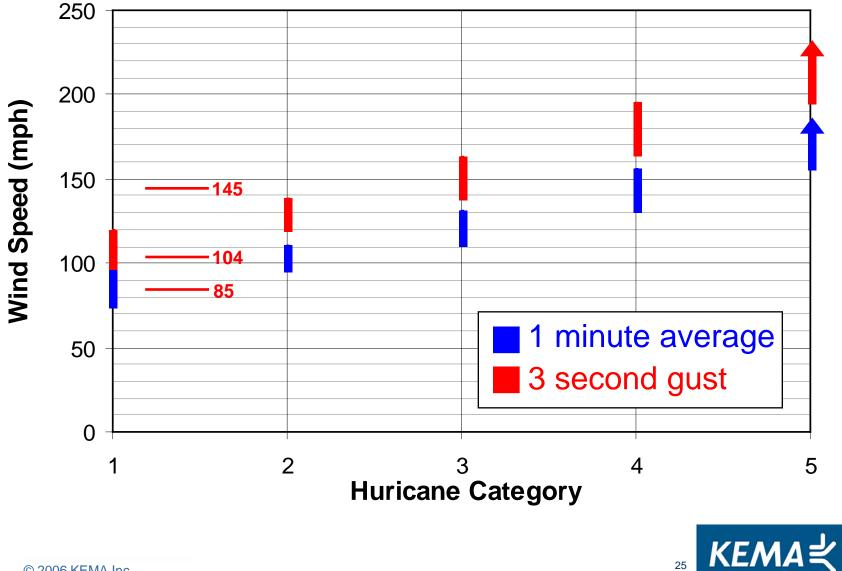
50-year Wind Storm Isoclines



Extreme Wind Speeds (3 second gusts)



Hurricane Categories





"Storm Hardening" Toolkit

- Stronger poles
- More guying
- Shorter spans
- Anti-cascading
- Conductor size
- Fewer attachments
- Undergrounding
- Vegetation management
- Technology & innovation





Cost of Hardening

- New 3-Phase Construction
 - Typical Overhead:
 - Hardened Overhead:
 - Underground:
- Existing System
 - Much more expensive
 - Much more complicated
 - Could take 15 to 30 years

Typical cost 2 to 4 times typical 5 to 10 times typical



Some Hardening Approaches

Hardening

Roadmap

- Entire system
- New construction
- Critical customer facilities
- Customer-driven
- Targeted hardening



10-20

Years

© 2006 KEMA Inc.

Today

Basic Questions

- What is the critical infrastructure to be protected?
- What are the specific risks to that infrastructure?
- What standards should be adopted to address the risk?
- How and where should new standards be applied?
- When and how will the plan be implemented?





Thank you

Bill Snyder bill.snyder@kema.com 919-256-0839 ext. 116 Blake Morrison blake.morrison@kema.com 703-669-5909

Experience you can trust.